





MEGABLUE

MEGABLUE is Megadyne's product, specifically created to give a good alternative to the classical plastic modular belt for the food processing industry.

This product, with its smooth surface, guarantees superior hygiene levels and, at the same time, works like a positive drive modular plastic belt.

Thanks to the tooth shape and pitch, MEGABLUE works with the same sprockets of modular plastic belts and is a good alternative where an extreme cleanability is needed. This belt helps saving water and time usually dedicated to the cleansing of a classical modular plastic belt.

All the MEGABLUE product line is FDA/USDA/USDA Dairy Approved.

It's the ideal combination of the benefits of a classical smooth conveyor with the mechanical and chemical advantages of a plastic modular belt.

Main features:


- Suitable to replace most of the 1" and 2" plastic modular belts;
- Available with Kevlar® tension member where the application requires high tensile strength and low elongation;
- Blue FDA approved Polyurethane water and chemical resistant;
- Perfectly sealed edges to avoid the contact of external agents with Kevlar® cords in case they are present (for MB 10 K);
- Flat and smooth back surface to help the clean-in-place process and to avoid bacteria deposit;
- FDA/USDA approved for wet food contact and transportation (meat and poultry).

Applications


Megadyne's MEGABLUE product line was conceived keeping in mind the specific requirements of the food processing industry in a wide variety of sectors such as but not limited to:

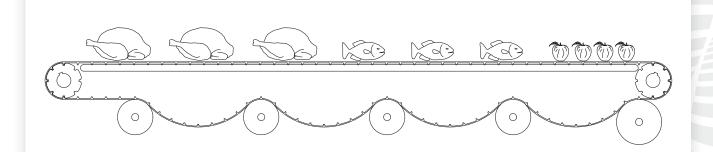
- BAKERY
- MEAT, POULTRY AND SEAFOOD
- BEVERAGE
- FRUIT AND VEGETABLE



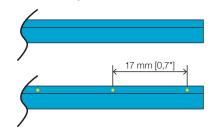


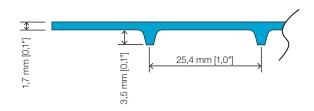




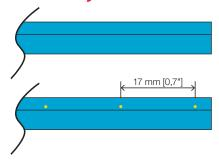



MB 10, MB 10K





MB 20, MB 20K





MB 10

Nominal Pitch	mm
	inches
Belt maximum	N/25,4 mm of width
allowable tension	
Belt max. allowable tension	with finger joint
Belt max. allowable tension	with Alligator® stainless
rivets system	
Belt max. allowable tension	with Alligator® plastic
rivets system	
Belt weight	g/cm(W)/m(L)
	lbs/inch(W)/ft(L)
Min. diameter	mm
of the pulley	inches
Hardness	Shore A
Service	°C
Temperature Range	°F

Normal	Kevlar®	Normal	Kevlar®		
version	version	version	version		
25		50			
1	11	2			
200	220	200	220		
See the fastening options page					
3	30 60				
0,0)48	0,099			
50,8 95			5		
	2 3,74				
95°					
-25	-25 °C) °C		
-13 °F		+158 °F			

MB 20

FDA APPROVED URETHANE FOR FOOD CONTACT

Min. lenght factory	mm
welded belt	inches
Standard roll lenght	meters
	feet
Standard tension member	mm
pitch	inches
Max. available width	mm
IVIAX. AVAIIADIE WIGHT	inches
Coefficient of friction	PU vs. Stainless Steel
on back side	PU vs. UHMWPE
Coefficient of friction	PU vs. Stainless Steel
on teeth side	PU vs. UHMWPE

1200 for 530 mm wide belt				
4	17,25 for 530) mm wide be	elt	
10	00	10	00	
32	28	32	28	
-	17	-	17	
-	0,67	- 0,67		
50	30	530		
21 21		1		
0,69-0,86				
0,17-0,30				
0,58-0,69				
0,22-0,31				

Standard color

^{*}Custom construction and rework on request

Fastening options

Finger joint

The "Finger Joint" factory weld assures high break resistance thanks to the improved length of the surface of contact and the overlap of tension members where they're present.



Plastic Rivet joint

The Plastic rivet joint is ideal in those application where the belt needs to be constantly assembled and disassembled to be cleaned and rinsed. The rivet's FDA-approved material guarantees maximum safety when in contact with the food.

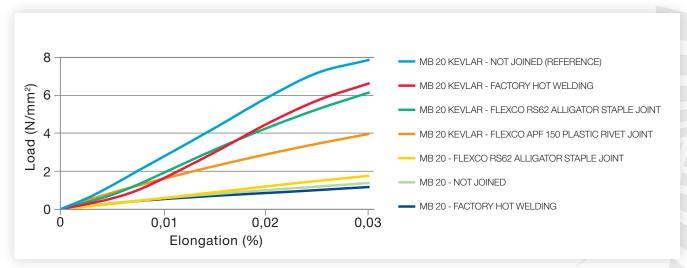


Metal Staples joint

All the advantages of a system that can be assembled and disassembled, linked with the strength of metal staples. Stainless steel avoids any deposit of rust caused by the continuous contact of the belt with water.




Elongation Graphic



Fastening options

Plastic Rivets and metal staples

The belt will be supplied with FDA approved Blue plastic rivets or stainless steel staples already mounted on the edges. Once the belt has been placed on the machine, the customer will join the edges using the appropriate hinge that is provided with the belt.



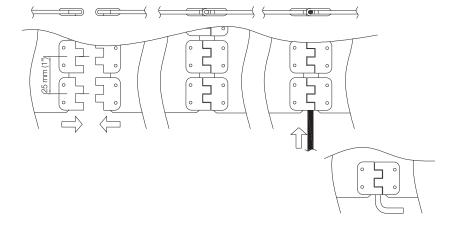
Fastening elements characteristics

	Splicing method	Code	Suitable for belts with a tensile strength of up to:		Hinge material
MB 10 Belt	Blue PU rivet	APF 100 Blue	75 N/mm*	400 lb/in*	NK 2,50
MB 20 Belt	Dide PO fivet	APF 150 Blue	100 N/mm*	560 lb/in*	NK 3,50
MB 10 Belt MB 20 Belt	Stainless steel staples	RS 62	200 N/mm*	1110 lb/in*	NCS 62

^{*}NOTE: In any case, the belt reaches its maximum elongation value before the fastening element reaches its breaking limit.

Plastic rivets splicing procedure

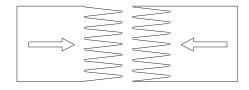
- 1. Place the belt on the conveyor.
- 2. Match the edges until the grooves are aligned.
- **3.** Insert the hinge material.
- **4.** Provide a 90° bend to the free edges of the hinge material while applying a little heat at the bend point with a lighter.

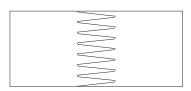


Finger joint factory welding

The belt will be supplied already spliced, this means the customer has to be able to dismantle the machinery to mount the belt.

Note: This is the safest method to supply the belt in terms of its cleanability, the homogeneity of the surface and resistance to aggressive bacteria. The finger spliced belt looks exactly like an endless belt.

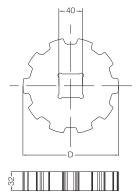






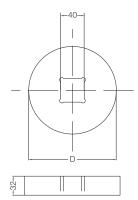
PULLEYS

MB 20



Sprocket

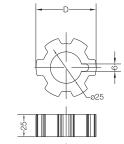
Article	7	D		
Aiticle	_	mm	in	
MB20-Z06	6	95	3,7	
MB20-Z08	8	128	4,9	
MB20-Z10	10	161	6,3	
MB20-Z12	12	193	7,6	



Idler pulley


Article	D		
Article	mm	in	
MB20-06	83	3,3	
MB20-08	116	4,6	
MB20-10	149	5,9	
MB20-12	181	7,1	

MB 10



Sprocket

Article	7	D		
Article	4	mm	in	
MB10-Z06	6	48	1,9	
MB10-Z08	8	65	2,6	
MB10-Z10	10	81	3,2	
MB10-Z12	12	97	3,8	



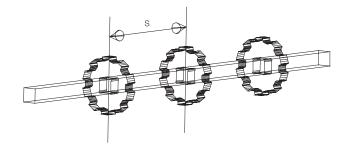
Idler pulley

7		D	
_	mm	in	
6	41	1,6	
8	58	2,3	
10	74	2,9	
12	90	3,6	
	8	Z mm 6 41 8 58 10 74	



Material: White HDPE

INSTALLATION RULES



Axial distance between sprockets on the drive shaft (S)

	MB 10		MB	3 20
	mm	in	mm	in
FULL LOAD	50	2	75	3
LOW/MED LOAD	100	4	150	6

Pulleys can be secured on the drive shaft using a stop ring. For pulleys with a square bore use a cotter pin.

The data and information contained in the present catalogue are up-to-dated to the date of the catalogue's printing. Megadyne Spa reserves the right to modify the specifications, performances and other information relating to the belts described in the present catalogue, at any time at its own discretion, without any prior notice. For updating refer to our web site www.megadynegroup.com.

Technical specifications, performances and other information provided in the present catalogue are indicative and do not bound Megadyne unless such specifications, performances or other information are expressly agreed in the agreement with the customer.

We also recommend to read carefully the following documents in our web site www.megadynegroup.com:

- Megadyne General Conditions of Sale (comprising the warranty)
- Theoretical Belt Life
- Drive Components: Storage, Installation, Maintenance and Troubleshooting Handbook
- Belts standard use condition and temperature.

Copyright Notice: Megadyne Spa copyright. All rights reserved. Megadyne is and shall remain the owner of all rights on drawings, technical specifications and any other information contained in the present catalogue or otherwise communicated by Megadyne Spa to the customer. The customer shall not disclose such information to third parties or use such information for purposes different from the definition of the order to Megadyne Spa, unless upon prior written authorization of Megadyne.









MEGADYNE HEADQUARTERS

Via Trieste 16, 10075 Mathi (TO) - ITALY Ph.: +39 011-926-8052 mail@megadyne.it www.megadyne.it

JASON HEADQUARTERS

340 Kaplan Drive Fairfield, NJ 07004 Ph.: +1 973-277-4904 Fax: +1 973-277-1651 webrequest@jasonindustrial.com www.jasonindustrial.com

EUROPE MIDDLE EAST AFRICA

MATHI (Italy)*
VENICE (Italy)
MILAN (Italy)*
MINSK (Belarus)
PRAGUE (Czech Republic)
PARIS (France)*
ST. JEANNE DE MAURIENNE (France)*
LYON (France)
BORCHEN (Germany)
ULM (Germany)*
BUDAPEST (Hungary)
BYDGOSZCZ (Poland)*
BARCELONA (Spain)*
DUDLEY (U.K.)
STOCKHOLM (Sweden)

AMERICAS

FAIRFIELD, NJ (U.S.A.) CAROL STREAM, IL (U.S.A.) BELL, CA (U.S.A.) TAMPA, FL (U.S.A.) IRVING, TX (U.S.A.) PORTLAND, OR (U.S.A.) CHARLOTTE, NC (U.S.A.)* GREENVILLE, SC (U.S.A.)* DORVAL, Quebec (Canada) MISSISSAUGA, Ontario (Canada) EDMONTON, Alberta (Canada) AZCAPOTZALCO (Mexico) SAO PAULO (Brasil) SOROCABA (Brasil) CARTAGENA (Colombia) CORDOBA (Argentina) LIMA (Peru)

ASIA / PACIFIC

NINGBO (P.R.C.)* QINGDAO (P.R.C.)* SHANGHAI (P.R.C.) FOSHAN (P.R.C.)

*MANUFACTURING FACILITIES